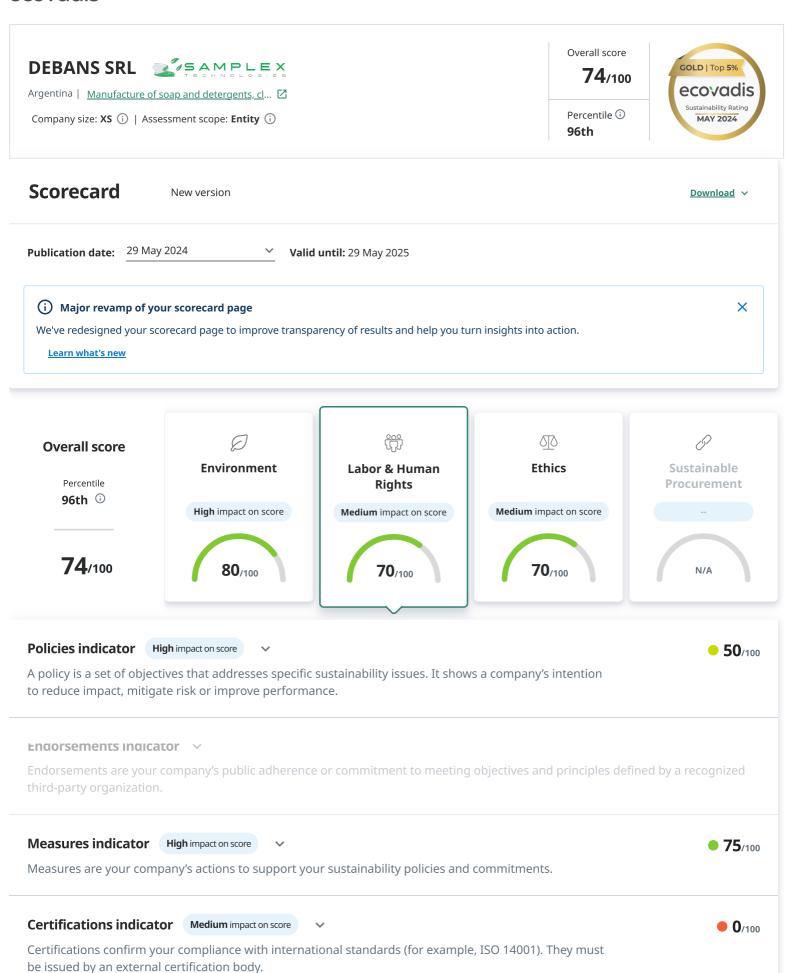
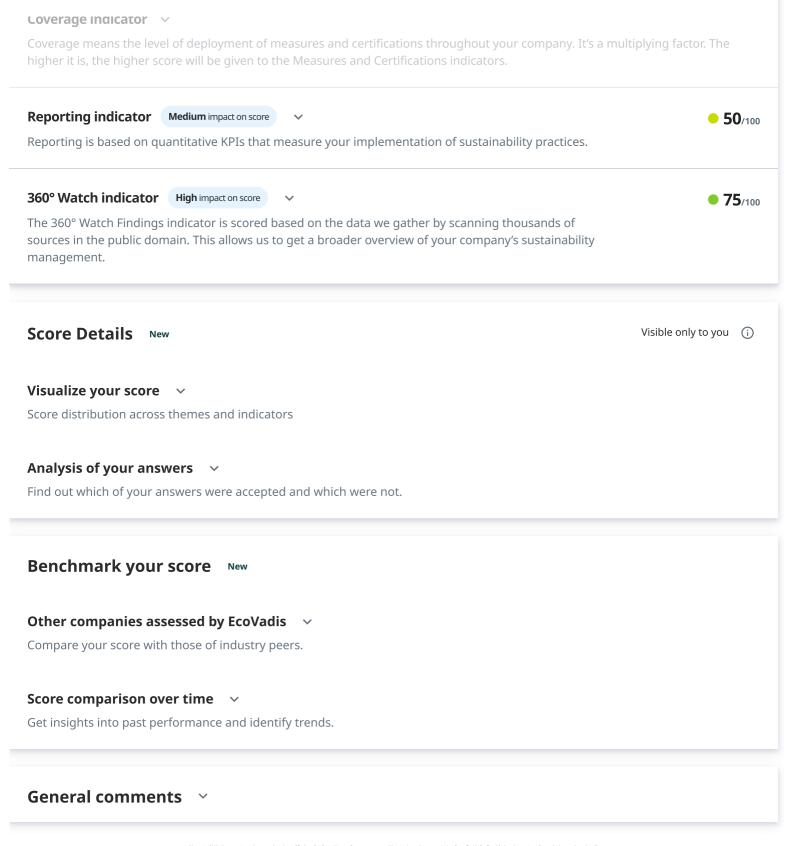


to part of this document may be reproduced, modified or distributed in any form or manner without prior written permission from EcoVadis, Provided under contract for exclusive use by subscriber

ecovadis

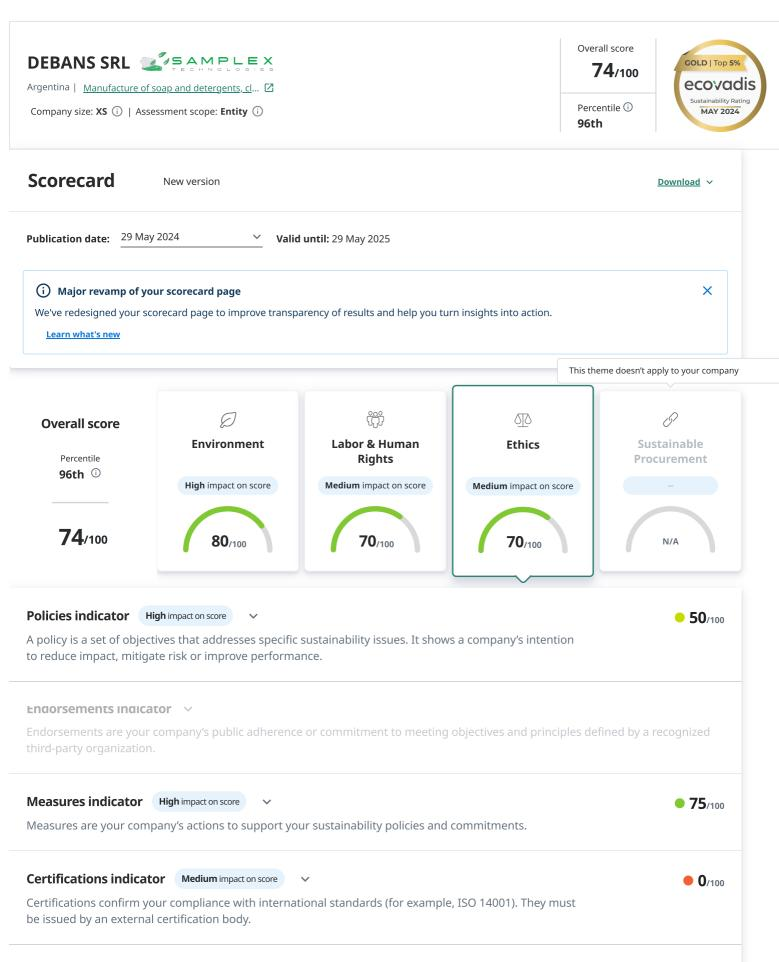
© Copyright EcoVadis 2018 - All rights reserved





© Copyright EcoVadis 2018 - All rights reserved

ecovadis



Coverage indicator ~ Coverage means the level of deployment of measures and certifications throughout your company. It's a multiplying factor. The higher it is, the higher score will be given to the Measures and Certifications indicators. Reporting indicator ~ Reporting is based on quantitative KPIs that measure your implementation of sustainability practices. **360° Watch indicator** High impact on score **75**/100 The 360° Watch Findings indicator is scored based on the data we gather by scanning thousands of sources in the public domain. This allows us to get a broader overview of your company's sustainability management. Score Details New Visible only to you (i) Visualize your score Score distribution across themes and indicators Analysis of your answers ~ Find out which of your answers were accepted and which were not. **Benchmark your score** Other companies assessed by EcoVadis 🔻

Compare your score with those of industry peers.

Score comparison over time >

Get insights into past performance and identify trends.

General comments ~

No part of this document may be reproduced, modified or distributed in any form or manner without prior written permission from EcoVadis. Provided under contract for exclusive use by subscriber

ecovadis

@ Copyright EcoVadis 2018 - All rights reserved